





WHAT DOES TRAINING INCLUDE?

Product knowledge

Procedure room setup

Colour theory

Needles

Finding correct skin depths

Skin preparation

Anaesthetics

Eyebrow mapping

Eyebrow design

Hairstroke techniques

Shading techniques

Factors affecting microblading

Healing process / aftercare

Corrections

Photography

Marketing

Before & after care

✓ Infection control

Training Fee R 10 000

This is a 4 day training course.

After receiving your deposit, a PMU manual will be sent to you to do pre-study.

Microblading is a part of permanent makeup.

You work with skin, needles and pigments.

We want you to FULLY understand all aspects of skin, colour theory and tattooing principles.

It's imporative that you do go through the manual

It's imperative that you do go through the manual before your course.

We will cover the following and more:

Product knowledge, Procedure room setup,
Colour theory, needles, finding correct skin depths,
skin preparation, anaesthetics, eyebrow mapping,
eyebrow design, hairstroke techniques,
shading techniques, factors affecting microblading,
healing process / aftercare, corrections,
photography, marketing, before & after care and
Infection control.

Kit A-Conventional Kit R 7850

Basic Conventional tool and Needles.

Various pigment options:

Ameia, Evenflo, Tina davis, Permablend, Browdaddy.

In your Kit:

Training Manual

Bag

Peel-off Artliner – Black

Eyebrow Measurement Ruler Stickers

CleanInk

Progelcaine - Primary Anaesthetic

Magic - Secondary Anaesthetic

Rejuvlnk - Rejuvenating gel

2 x Practice Skins

Gloves, Wet Wipes, cotton buds

Stainless Steel Product Cup Holder

Product Cups, Product Rings

Mapping String

Conventional Glitter Tool

10 x Conventional Needles, Different combinations

2 x Brow Pigments

3 x Aftercare pillow packs

Tweezer & Sharpening Blade

Calliper

Kit B-Midas Advanced

(Most Recommended)

R 9750

Advanced Tools and Specialized Needles.

Various pigment options:

Ameia, Evenflo, Tina davis, Permablend, Browdaddy.

In your Kit:

Training Manual

Bag

Peel-off Artliner - Black

Eyebrow Measurement Ruler Stickers

Calmlnk - Soothing Cream

CleanInk

Progelcaine - Primary Anaesthetic

Magic - Secondary Anaesthetic

Rejuvlnk - Rejuvenating gel

2 x Practice Skins

Gloves, Micro-brushes

Sharpening Blade ,Calliper

Stainless Steel Product Cup Holder

Product Cups, Product Rings, Mapping String

Midas Pigment Applicators


Midas Autoclavable Tool

10 x Midas Needles different combinations

3 x Brow Pigments

5 x Aftercare pillow packs

Wet Wipes, Tweezer



ADVANTAGES OF MICROBLADING:


- Very natural-looking results
- Each hair can be drawn in individually
- More affordable for the technician to start her career
- Thicker pigment is used to have better retention
- Lasts 1-2 years, with annual refreshers needed
- Every year new advanced techniques can be done.
- With correct anaesthetics procedure is comfortable
- Equipment cost is affordable

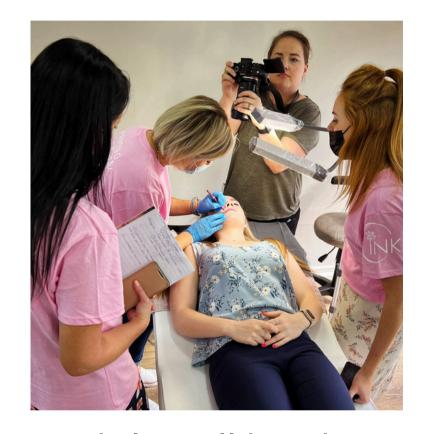
THIS COURSE IS IDEAL FOR YOU IF YOU ARE:


- Looking for a second income
- Interested in starting a new career
- Beauty/Makeup artist wanting to expand
- Salon owner searching for a new revenue stream
- Wanting to attract more clients
- New to the beauty industry, with no prior qualifications
- Looking to setup your own mobile business

WE CANT WAIT TO MEET YOU...












Three live models will be done in class.

An attendance certificate will be given upon finishing your four day course.





WE ARE EXCITED TO HAVE YOU ON THIS JOURNEY WITH US.